Onsemi

Schottky Rectifier

SS23, SS24, SS25, SS26, SS28, SS29, S210

The SS23-S210 series includes high-efficiency, low power loss, general-propose Schottky rectifiers. The clip-bonded leg structure provides high thermal performance and low electrical resistance. These rectifier are suited for free wheeling, secondary rectification, and reverse polarity protection applications.

Features

- Glass-Passivated Junctions
- High–Current Capability, Low V_F
- This is a Pb-Free and Halid Free Device

Applications:

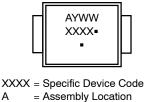
- Low Voltage
- High-Frequency Inverters
- Free Wheeling
- Polarity Protection

SCHOTTKY BARRIER RECTIFIER 2.0 AMPERES



SMB CASE 403AF







А

Υ

ww = Work Week

= Pb-Free Package

(Note: Microdot may be in either location)

ORDERING INFORMATION

Part Number	Device Code Marking	Package	Shipping [†]			
SS23	SS23	SMB 3000 / Tape & Re				
SS24	SS24	(Pb-Free)				
SS25	SS25					
SS26	SS26					
SS28	SS28					
SS29	SS29					
S210	S210					

+For information on tape and reel specifications, including part orientation and tape sizes, please refer to our Tape and Reel Packaging Specification Brochure, BRD8011/D.

SS23, SS24, SS25, SS26, SS28, SS29, S210

MAXIMUM RATINGS ($T_A = 25^{\circ}C$ unless otherwise noted)

		Value							
Rating	Symbol	SS23	SS24	SS25	SS26	SS28	SS29	S210	Unit
Maximum Repetitive Reverse Voltage	V _{RRM}	30	40	50	60	80	90	100	V
Maximum Average Forward Current: 0.375-inch Lead Length at $T_A = 75^{\circ}C$	I _{F(AV)}	2.0					•	A	
Non-Repetitive Peak Forward Surge Current: 8.3 ms Single Half-Sine Wave	I _{FSM}	50					A		
Storage Temperature Range	T _{STG}	-65 to +150							°C
Operating Junction Temperature	Τ _J	-65 to +125							°C

Stresses exceeding those listed in the Maximum Ratings table may damage the device. If any of these limits are exceeded, device functionality should not be assumed, damage may occur and reliability may be affected.

THERMAL CHARACTERISTICS

Characteristic	Symbol	Value	Unit
Power Dissipation	PD	1.3	W
Thermal Resistance, Junction to Ambient (Note 1)	$R_{\theta JA}$	75	°C/W

1. Device mounted on FE-4 PCB 0.013 mm.

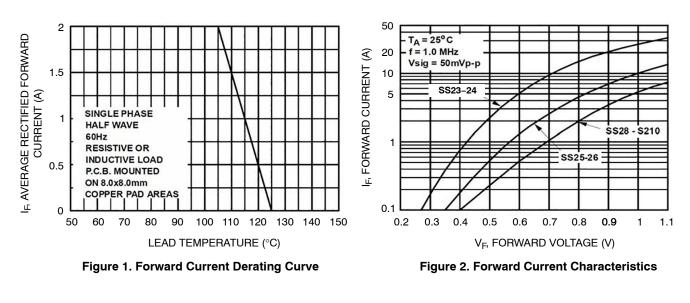
ELECTRICAL CHARACTERISTICS (T_A = 25° C unless otherwise noted)

			Value							
Symbol	Rating	Test Conditions	SS23	SS24	SS25	SS26	SS28	SS29	S210	Unit
V _F	Forward Voltage	I _F = 2.0 A	500		700		850			mV
I _R	Reverse Current at	$T_A = 25^{\circ}C$	0.4						mA	
Rated V _R		$T_A = 100^{\circ}C$	10							

Product parametric performance is indicated in the Electrical Characteristics for the listed test conditions, unless otherwise noted. Product performance may not be indicated by the Electrical Characteristics if operated under different conditions.

SS23, SS24, SS25, SS26, SS28, SS29, S210

TYPICAL CHARACTERISTICS



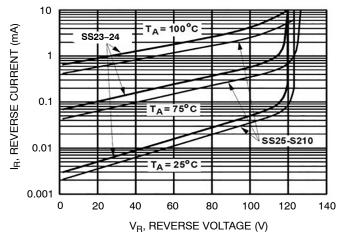


Figure 3. Reverse Current vs. Reverse Voltage

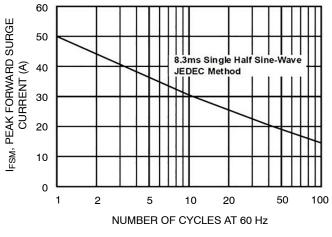


Figure 5. Non-Repetitive Surge Current

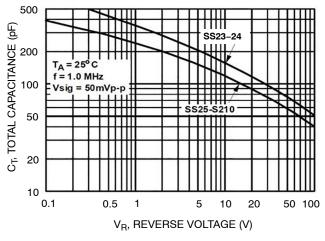
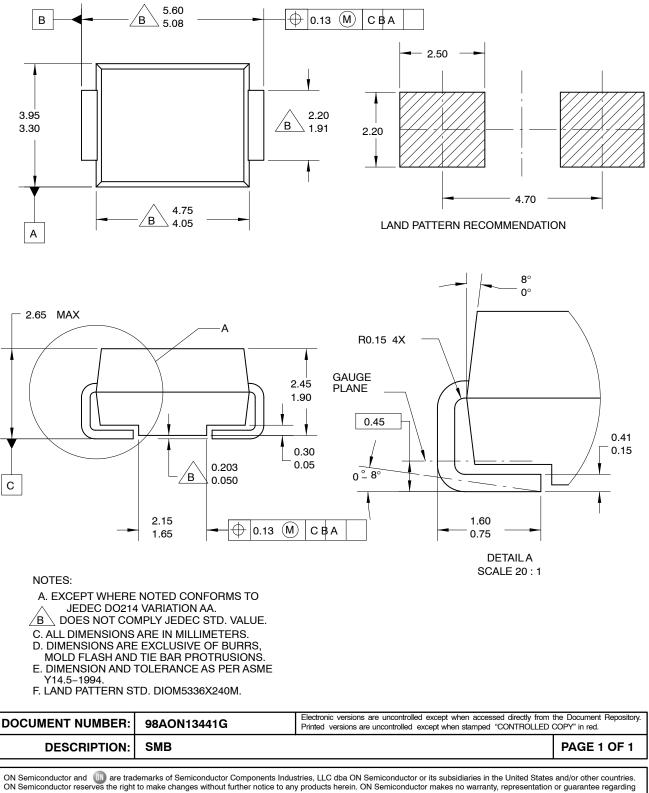


Figure 4. Total Capacitance

ON

SMB CASE 403AF ISSUE O

DATE 31 AUG 2016



ON Semiconductor reserves the right to make changes without further notice to any products herein. ON Semiconductor makes no warranty, representation or guarantee regarding the suitability of its products for any particular purpose, nor does ON Semiconductor assume any liability arising out of the application or use of any product or circuit, and specifically disclaims any and all liability, including without limitation special, consequential or incidental damages. ON Semiconductor does not convey any license under its patent rights nor the right of others.

onsemi, ONSEMI, and other names, marks, and brands are registered and/or common law trademarks of Semiconductor Components Industries, LLC dba "onsemi" or its affiliates and/or subsidiaries in the United States and/or other countries. onsemi owns the rights to a number of patents, trademarks, copyrights, trade secrets, and other intellectual property. A listing of onsemi's product/patent coverage may be accessed at www.onsemi.com/site/pdf/Patent-Marking.pdf. onsemi reserves the right to make changes at any time to any products or information herein, without notice. The information herein is provided "as-is" and onsemi makes no warranty, representation or guarantee regarding the accuracy of the information, product features, availability, functionality, or suitability of its products for any particular purpose, nor does **onsemi** assume any liability arising out of the application or use of any product or circuit, and specifically disclaims any and all liability, including without limitation special, consequential or incidental damages. Buyer is responsible for its products and applications using **onsemi** products, including compliance with all laws, regulations and safety requirements or standards, regardless of any support or applications information provided by **onsemi**. "Typical" parameters, including "Typicals" must be provided in **onsemi** data sheets and/or specifications can and do vary in different applications and calcula performance may vary over time. All operating parameters, including "Typicals" must be validated for each customer application by customer's technical experts. **onsemi** does not convey any license under any of its intellectual property rights nor the rights of others. **onsemi** products are not designed, intended, or authorized for use as a critical component in life support systems or any FDA Class 3 medical devices or medical devices with a same or similar classification in a foreign jurisdiction or any devices intended for implantation in the human body. Should Buyer purchase or use **onsemi** products for any such unintended or unauthorized application, Buyer shall indemnify and hold **onsemi** and its officers, employees, subsidiaries, affiliates, and distributors harmless against all claims, costs, damages, and expenses, and reasonable attorney fees arising out of, directly or indirectly, any claim of personal injury or death associated with such unintended or unauthorized use, even if such claim alleges that **onsemi** was negligent regarding the design or manufacture of the part. **onsemi** is an Equal Opportunity/Affirmative Action Employer. This literature is subject to all applicable copyright laws and is not for resale in any manner.

PUBLICATION ORDERING INFORMATION

LITERATURE FULFILLMENT:

TECHNICAL SUPPORT

onsemi Website: www.onsemi.com

Email Requests to: orderlit@onsemi.com

North American Technical Support: Voice Mail: 1 800-282-9855 Toll Free USA/Canada Phone: 011 421 33 790 2910

Europe, Middle East and Africa Technical Support: Phone: 00421 33 790 2910 For additional information, please contact your local Sales Representative